

HIGH PERFORMANCE COMPOSITE SOLUTIONS



















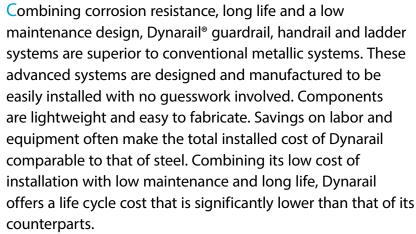






# Dynarail® FRP Products








The Dynarail guardrail line includes everything needed to install OSHA- and IBC-compliant horizontal and inclined railing systems with either two or three rails. Fibergrate can also provide specialty picketed guardrail systems. The Dynarail handrail system can be added to a guardrail or wall to meet code requirements. The Dynarail ladder line includes ladders, standard walk-thrus and safety cages. Fibergrate's complete line of Dynarail products offer a variety of solutions for most applications.



Dynarail components, including the railing, kickplate and ladder rungs, are manufactured using the proven Fibergrate pultrusion process. In this process, continuous fiber rovings and mat as well as a synthetic veil are mechanically drawn through a resin bath and shaped through a series of forming guides, then pulled through a heated die.

## Fibergrate Markets



- Architectural
- Bridge & Highway
- Chemical
- Commercial
- Food & Beverage
- Manufacturing
- Metals & Mining
- Microelectronics

- Oil & Gas
- Pharmaceutical
- Power
- Pulp & Paper
- Recreation
- Telecommunications
- Transportation
- Water & Wastewater

# Dynarail® Benefits



Corrosion Resistant: Dynarail® fiberglass guardrail, handrail and ladder products are known for their ability to provide corrosion resistance in the harshest environments and chemical exposures.



Slip Resistant: Ladder rungs include heavily serrated flutes for positive, slip resistant footholds; also ungritted rungs are easy on the hands, while still ensuring safety.



Low Maintenance: The corrosion resistant properties of Fibergrate's FRP products reduce or eliminate the need for sandblasting, scraping and painting. Products are also easily cleaned with a high pressure washer.



Fire Retardant: Flame spread rating of 25 or less, as tested in accordance with ASTM E-84, and meets the self-extinguishing requirements of ASTM D-635.



Electrically & Thermally Non Conductive: Fiberglass is electrically non conductive for safety and has low thermal conductivity which results in a more comfortable product when physical contact occurs.



Long Service Life: Fiberglass products provide outstanding durability and corrosion resistance in demanding applications, therefore providing improved product life over traditional materials.



Low Install Cost: Due to ease of fabrication and lightweight, FRP guardrail, handrail and ladders eliminate the need for heavy lifting equipment. Components are also labeled with tags that correspond to engineering drawings to ensure time-efficient and accurate installation.



UV Protection: UV inhibitors in the resin matrix, along with a synthetic surfacing veil, provide optimum protection from the effects of UV weathering. (An optional UV coating is required for installations with intense UV exposure.)



#### NSF® Standard 61-Certified:

Fibergrate is now able to offer NSF Standard 61-Certified Dynarail® FRP guardrail, handrail and ladder systems. These products complement the complete line of NSF Standard

61-Certified Fibergrate® molded gratings, Dynaform® fiberglass structural shapes, and Safe-T-Span® pultruded gratings assembled from NSF Standard 61-Certified components. Molded gratings are available in all Fibergrate® molded grating mesh patterns and thicknesses, except 1219mm x 3658mm Micro-Mesh® panels.



#### **Heavy Metal Safe:**

The EPA, OSHA and other regulatory agencies created to

protect our lives and our natural resources have increased legislation to control heavy metals such as lead, chrome, cadmium and other metals in all products where exposure is a health threat. Fibergrate Composite Structures Inc. supports this strengthened legislation and has, for more than 20 years, voluntarily tested for heavy metals in our products and minimized or eliminated heavy metals from our products.

# Dynarail Resin Systems

- ISOFR (Guardrail, Handrail & Ladders):
   Isophthalic polyester resin formulation with a low flame spread rating of 25 or less designed for applications where there is moderate exposure to corrosive elements.
- VEFR (Ladders, Guardrail & Handrail):
   Vinyl ester resin system with a flame spread of 25 or less for dependable resistance to both acidic and alkaline environments.

# Dynarail® FRP Guardrail and Handrail

# Dynarail Modular Guardrail and Handrail

Dynarail modular guardrail and handrail provide the look and performance of a custom rail system in an easily assembled, cost-effective package. Available in easy-to-use kits, the modular kits include step-by-step installation instructions. Dynarail is expertly engineered to use the fewest number of railing components of any system available in order to facilitate an easier, faster installation with less chance of error. Kits include everything needed for a quality installation requiring only minimal assembly skills, less labor and common hand tools. Posts are pre-routed to accept continuous rails, eliminating the need for extra pieces to connect rails to posts. Utilizing modular kits eliminates time-consuming fabrication and field modification associated with using stock lengths.



# Dynarail Unique Guardrail and Handrail Solutions

Fibergrate has the capability to turnkey (design, manufacture, fabricate and install) a wide range of railing projects, from the smallest platform to massive, complex structures; from basic stairways to ADA compliant systems. To meet the requirements presented by such projects, Fibergrate employs a staff of engineers and technicians highly experienced in computerized design. This design group, well versed in all phases of FRP railing mounting conditions and special connections, provides the Fibergrate customer with accurate, concise drawings that meet the specifications of the project.

Fibergrate can also offer design, engineering, fabrication and installation of specialty solutions and picketed guardrail, segmented platform railings and other special systems.

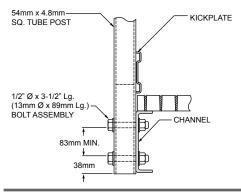


# Dynarail® Post Installation Methods

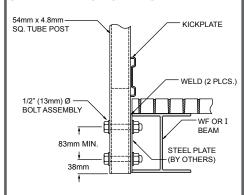
See page 7 for part numbers. For installation conditions not shown, contact Fibergrate.

All details are for posts spaced 1829mm max on centers to meet a F.O.S. of 2.0 under OSHA and IBC loads, unless noted otherwise.

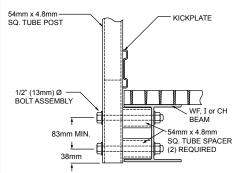
## DRAWING A - POST TO FRP OR STEEL CHANNEL



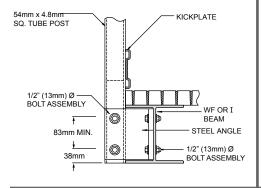
#### DRAWING B - POST TO STEEL PLATE ON STEEL BEAM



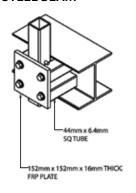
# DRAWING C - POST TO FRP OR STEEL BEAM OR CHANNEL WITH FRP SPACERS



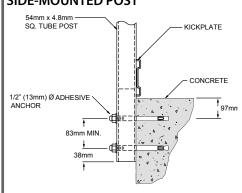
## DRAWING D - POST TO STEEL ANGLE ON FRP OR STEEL BEAM



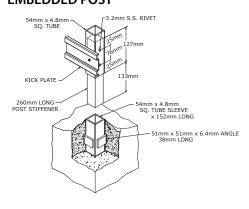
## DRAWING E - REMOVABLE POST TO FRP OR STEEL BEAM



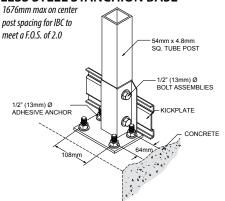
#### DRAWING F -SIDE-MOUNTED POST



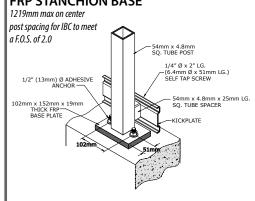
#### DRAWING G -EMBEDDED POST



# DRAWING H - TOP MOUNT STAIN - LESS STEEL STANCHION BASE

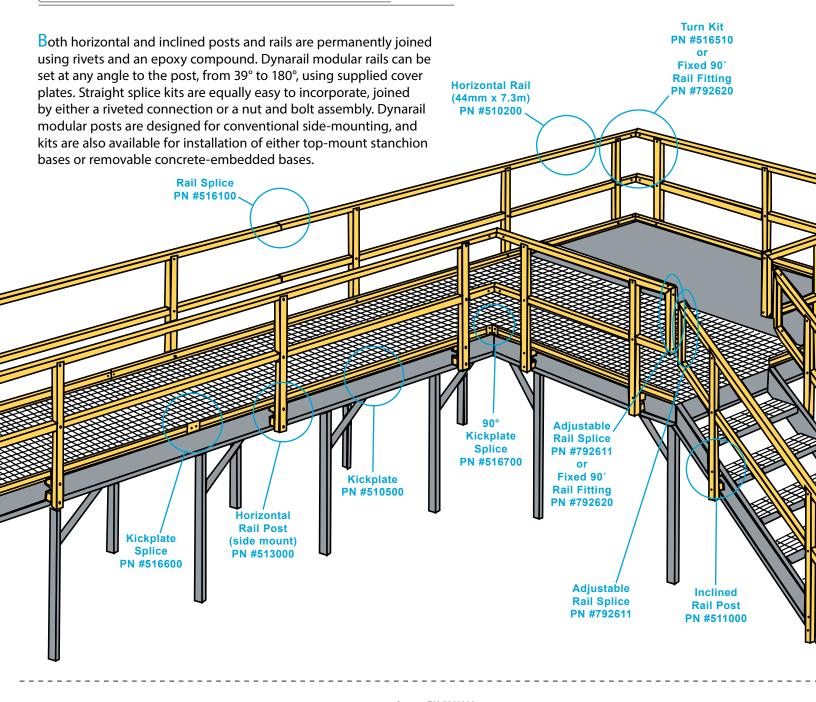


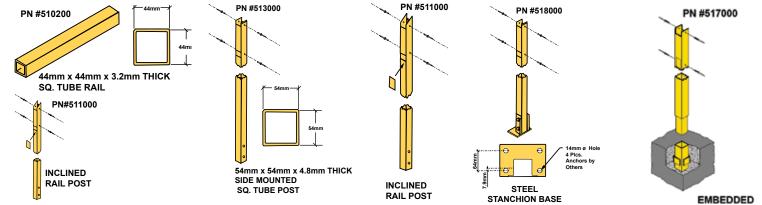
# DRAWING I - TOP MOUNT FRP STANCHION BASE



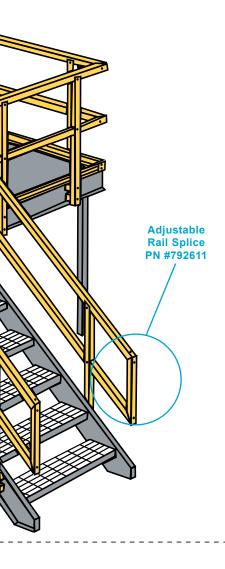
MAX PULLOUT FORCE ON EACH CONCRETE ANCHOR BOLT				
	Drawing F	Drawing H	Drawing I	
OSHA (0.9 kN)	9.5 kN	5.7 kN	9.3 kN	
IBC (0.7 kN/m)	14.2 kN	7.9 kN	9.3 kN	

# Modular Dynarail® Guardrail & Handrail Systems

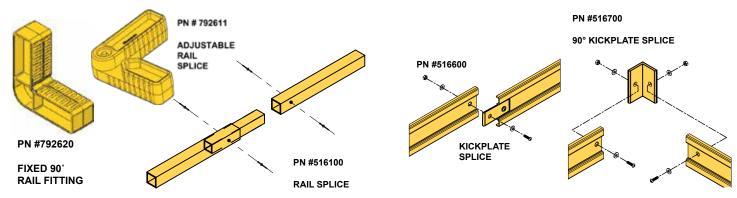




# Modular Guardrail & Handrail Systems



ASSEMBLY PART #		DESCRIPTION		
510500	Kickplate	14mm Deep x 102mm High x 3.2mm Thick x 7.3m Long		
F16600	516600 Kickplate Splice	1 ea. Splice 44mm x 102mm x 4.8mm		
310000	Kit	2 ea. 6.4mm x 25mm x Socket Round Head Bolts, Nuts and Washers		
	Kickplate Splice	1 ea. Splice 54mm x 29mm x 4.8mm		
516700	Kit 90°	2 ea. 1/4" x 1" (6.4mm x 25mm) x Socket Round Head Bolts, Nuts and Washers		
	De et Kit (lee elies e d	1 ea. Post 54mm x 4.8mm x 1422mm High Sq. Tube		
511000	Post Kit (Inclined Rail)	4 ea. Cover Plates 54mm x 83mm		
	i Kanj	4 ea. Rivets 18-8 SS		
	Post Kit	1 ea. Post 54mm x 4.8mm x 1273mm High Sq. Tube (Undrilled)		
513000	(Horizontal Rail)	4 ea. Rivets 3.2mm x 4.8mm 18-8 SS		
	Side Mount	1 ea. #10 x 1" (4.6mm x 25mm) Hex Washer Head Self Tap Screw		
	Post Kit	1 ea. Post 54mm x 4.8mm x 1054mm High		
	(Horizontal Rail)	1 ea. 44mm Sq. Bar Extension 127mm Long		
517000	Removable	1 ea. Sleeve 54mm x 4.8 x 152mm Sq. Tube (Ships Loose)		
	Concrete	4 ea. Rivets 18-8 SS		
	Embedded	1 ea. #10 x 1" (4.6mm x 25mm) Hex Washer Head Self Tap Screw		
		1 ea. Post 54mm x 4.8mm x 1048mm High		
	Post Kit (Horizontal Rail) Top Mount (SS Base)	1 ea. Stanchion Base 316 SS		
518000		2 ea. Bolts 1/2" x 3" (13mm x 76mm) and Nuts 316 SS		
		4 ea. Rivets 18-8 SS		
		1 ea. #10 x 1" (4.6mm x 25mm) Hex Washer Head Self Tap Screw		
		1 ea. Post 54mm x 4.8mm x 1035mm High		
	Post Kit (Horizontal Rail) Top Mount (FRP Base)	1 ea. Stanchion Base FRP		
518200		1 ea 54mm x 4.8mm Sq. Tube Kickplate Spacer		
		1 ea. 1/4" (6.4mm) Hex Bolt Assembly		
	ŕ	4 ea. Rivets 18-8 SS		
510200	Rail	44mm x 3.2mm x 7.3m Long Yellow Square Tube		
792611	Adjustable Rail Splice	1 ea. Adjustable from 39° to 180°		
516100	Bail Saliga Kit	1 ea. Splice 38mm Sq. Tube		
516100	Rail Splice Kit	4 ea. Rivets 18-8 SS		
E16E10	Turn Kit	2 ea. Adjustable Rail Splices		
516510	Turri Kit	8 ea. Rivets 18-8 SS		
510100	Spacer Material	6.4m of 54mm x 4.8mm Yellow Square Tube		
Bonding material should be ordered with each shipment of railing material. Order 1 kit (# 549100) for every 15 posts				
SI Conver	SI Conversions: inch = 25.4 mm			



# Modular Dynarail® Guardrail & Handrail Systems

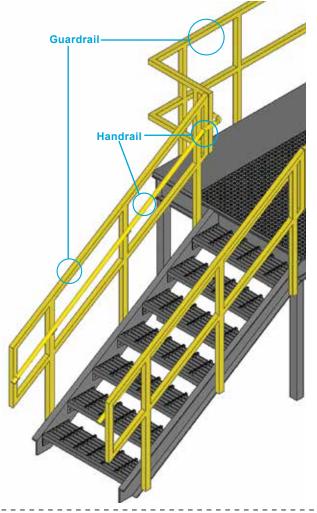




ASSEMBLY PART #	DESCRIPTION		
160700	Rail used as Handrail		
162728	38mm x 6.4mm x 6.1m Long Yellow Round Tube		
792650	Fixed 90° Handrail Connector		
792640	Adjustable Handrail Connector 1 ea. Adjustable from 39° to 180°		
522090	Handrail Splice - 25mm ø FRP Round Rod		
792660	Handrail End Cap		
794510	SS Handrail Bracket		
794515	SS Backer Plate		
756670	1 ea. #10 x 1" (4.6mm x 25mm) Hex Washer Head Self Tap Screw		
Bond	Bonding material (1 Kit - PN#549100) should be ordered with		

each shipment of handrail material.

SI Conversions: inch = 25.4 mm 1 foot = .305 m 1 mm = .0394 inches 1 meter = 3.28 feet

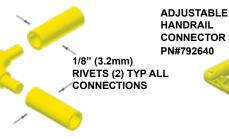




#### **ADJUSTABLE HANDRAIL** CONNECTOR PN#792640



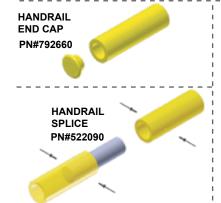
**FIXED HANDRAIL** CONNECTOR PN#792650



**SAND & APPLY EPOXY** 1/8" (3.2mm) RIVETS (2) TYP ALL CONNECTIONS


**ROUND TUBE USED AS HANDRAIL** 

**ROUND TUBE USED AS HANDRAIL** 





**SELF TAPPING SCREWS** (PN#756670) ARE REQUIRED TO ATTACH SS BRACKET TO ROUND HANDRAIL TUBE



**FOR ATTACHMENT TO A CONCRETE WALL:** PN#794510 REQUIRES 3/8" (9.5mm) DIA. CONCRETE ANCHOR



**FOR ATTACHMENT TO AN FRP POST:** PN#794510 REQUIRES 3/8" (9.5mm) DIA. HEX HEAD **BOLT & SS BACKER PLATE (PN#794515)** ON OPPOSITE SIDE OF POST TO PREVENT POST FROM BEING CRUSHED BY BOLT

# Dynarail® FRP Safety Ladders

The innovative Dynarail® fiberglass reinforced plastic (FRP) safety ladder and cage system meets or exceeds OSHA requirements. Dynarail cage components are shipped in compact kit form - not large, bulky units

prone to damage. The safety cage is ready for field assembly with predrilled hoops for fast and easy attachment to the ladder and vertical safety bars.

Ladders are stocked in standard heights of 2.4m, 3.1m, 3.7m, 4.3m, 4.9m, 5.5m, 6.1m and 7.3m and are available in taller heights using splice kits. Ladders may be ordered with or without safety cage kits.

Safety features are built-in from the ground up. Special clip angles have been developed to securely anchor the ladder. Intermediate stand-off brackets laterally stabilize the ladder to the supporting structure on 1.8m centers. Ladder rungs include heavily serrated flutes for slip resistant footholds.



## Technical Data (Except where noted, all materials are yellow vinyl ester, fire retardant - VEFR)

#### LADDER:

Maximum length without splice	7.3m	Outside Diameter of rung	32mm
Maximum ladder length with cage	10.2m	Inside Diameter of rung	22mm
(9.1m to step off plus 1.1m extension)			
Clear inside width (inside rail to rail)	457mm	Rail - outside width	44mm"
Outside width (outside rail to rail)	546mm	Rail - wall thickness	6.4mm
Rung Spacing (center to center)	305mm	Weight per meter (approximate	ly) 4.0 kg

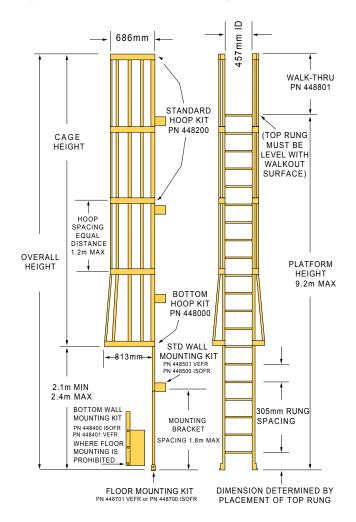
#### CAGE:

Product	Description	
	686mm from center line of ladder rung to inside of hoop	
Standard Hoop Kit (PN 448200)	76mm wide x 6.4mm thick hand layup	
	Predrilled holes (with necessary bolt assemblies)	
Dettem Heen Kit	787mm from center line of ladder rung to inside of hoop	
Bottom Hoop Kit (PN 448000)	76mm wide x 6.4mm thick hand layup	
(114 440000)	Predrilled holes (with necessary bolt assemblies)	
Hoop Brackets	6.4mm thick, "U" shaped hand layup	
(Included with hoop kits)	Predrilled holes (with necessary bolt assemblies)	
<b>Vertical I-Bars</b> (PN 446211 - 3.0m; PN 446210 - 6.1m)	I-Bar, 38mm deep x 16mm flange x 3.2mm thick	
Bottom Wall Mount Bracket Kit*	56mm x 203mm x 9.5mm angle, 457mm long	
(PN 448400 ISOFR Dk Gray, PN 448401 VEFR Beige) Required when ladder cannot be floor mounted	Two per set (with necessary bolt assemblies)	
NA 11 NA	56mm x 203mm x 9.5mm angle, 152mm long	
Wall Mount Bracket Kit* (PN 448500 ISOFR Dk Gray, PN 448501 VEFR Beige)	178mm from wall to center of rung	
(11 Thouse Identity and Thouse Verification)	Two per set (with necessary bolt assemblies)	
Floor Mount Clip Kit*	102mm x 102mm x 9.5mm angle, 70mm long	
(PN 448700 ISOFR Dk Gray, PN 448701 VEFR Beige)	Two per set (with necessary bolt assemblies)	

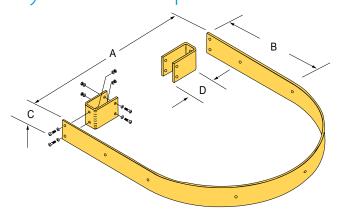
<sup>\*</sup>NOTE: Wall mount brackets and floor mount clips are predrilled with 14mm diameter holes for 13mm diameter anchor bolts only. Anchor bolts not included.

# Dynarail® FRP Safety Ladders

## Dynarail® Ladder System Data



# Dynarail® Hoop Data



Hoop Kit	PART NUMBER	Α	В	С	D
Bottom	448000	889mm	406mm	76mm	216mm
Standard	448200	686mm	406mm	76mm	114mm

## Component Selection Guide

#### **Cage Assembly Components**

	Hoops Required		Vertical I-Bars Required	
Cage Height	Standard Hoop Kit PN 448200	Hoop Kit	3.1m Vertical I-Bar PN 446211	6.1m Vertical I-Bar PN 446210
0.9m	1	1	3	0
1.1m to 1.2m	1	1	1	1
1.4m	1	1	4	0
1.4m to 1.6m	2	1	4	0
1.7m	2	1	4	0
1.8m to 2.0m	2	1	0	2
2.1m	2	1	2	2
2.3m	2	1	0	3
2.4m to 2.7m	2	1	7	0
2.7m to 3.1m	3	1	7	0
3.2m to 4.0m	3	1	0	5
4.0m	4	1	0	5
4.1m to 4.3m	4	1	3	4
4.4m to 5.3m	4	1	0	7
5.3m to 6.1m	5	1	0	7
6.1m	5	1	0	7
6.3m to 6.6m	5	1	1	8
6.6m to 6.9m	6	1	1	8
7.0m to 7.3m	6	1	4	7
7.5m to 7.9m	6	1	1	10
7.9m to 8.1m	7	1	1	10

#### **Ladder Mounting Accessories**

Ladder Height	Floor Mount	Bottom Wall	Wall Mount Kits
ISOFR-DK GRAY VEFR - BEIGE	Kits Required PN 448700 ISOFR PN 448701 VEFR	Mount Kits PN 448400 ISOFR PN 448401 VEFR	Required PN 448500 ISOFR PN 448501 VEFR
0mm to 152mm	1	1	1
2.0m to 3.7m	1	1	2
3.8m to 5.5m	1	1	3
5.6m to 7.3m	1	1	4
7.5m to 9.2m	1	1	5
9.3m to 11m"	1	1	6

# 152mm Washington Washington To State Control of the Control of th

#### **Ladder and Accessories**

Stock length)
Part Number
444508
444510
444512
444514
444516
444518
444520
444524
Part Number
448600
448801
448901

\*Field Cut to size

**Note:** Top rung step-off must be even with upper walking surface

# Dynarail® FRP Safety Ladders

## OSHA Requirements for Ladders & Ladder Systems

From the Code of Federal Regulations, Title 29, Labor, 1910.27

Installer is responsible for referring to most current OSHA Code for complete information.

1. (a)(1)(i)	0.9 kN concentrated load (minimum at center of	rung)

2. (b)(1)(ii&iii) Distance between rungs maximum 305mm, minimum clear width between siderails of 406mm

3. (c)(4) Distance from the centerline of rungs to wall in back of ladder shall be not less than 178mm

4. (d)(1)(ii) Cage required on ladders of more than 6.1m to a maximum unbroken length of 9.1m

5. (d)(1)(iii) Cage to extend minimum of 1067mm above top of landing

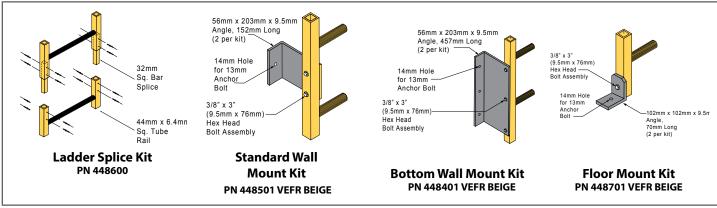
6. (d)(1)(iv) Cage shall begin minimum 2.1m to maximum 2.4m above base of ladder (floor)

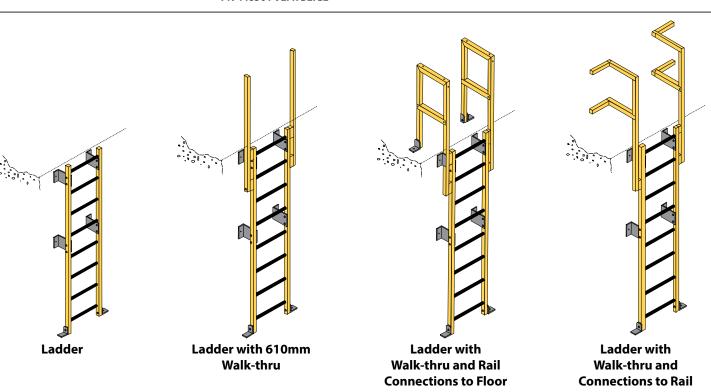
7. (d)(1)(v) Cage shall not be less than 686mm in width

8. (d)(1)(v) Cage hoop vertical bars shall be located at a maximum spacing of 40° around the

circumference of the cage

## Assembly & Mounting Details





# Fibergrate Products & Services




## Fibergrate® Molded Grating

Fibergrate® molded gratings are designed to provide the ultimate in reliable performance, even in the most demanding conditions. Fibergrate offers the widest selection in the market with multiple resins and more than twenty grating configurations available in many panel sizes and surfaces.



## Safe-T-Span® Pultruded Industrial & Pedestrian Gratings

Combining corrosion resistance, long-life and low maintenance, Safe-T-Span® provides unidirectional strength for industrial and pedestrian pultruded grating applications.




### Dynaform® Structural Shapes

Fibergrate offers a wide range of standard Dynaform® pultruded structural profiles for industrial and commercial use, including I-beams, wide flange beams, round and square tubes, bars, rods, channels, leg angles and plate.



### Dynarail® & DynaRound™ Guardrail, Handrail & Ladder

Easily assembled from durable components or engineered and prefabricated to your specifications, Dynarail square tube and DynaRound round tube railing systems and Dynarail safety ladder systems meet or exceed OSHA and strict building code requirements for safety and design.



#### **Custom Composite Solutions**

Combining Fibergrate's design, manufacturing and fabrication services allows Fibergrate to offer custom composite solutions to meet our client's specific requirements. Either through unique pultruded profiles or custom open molding, Fibergrate can help bring your vision to reality.



### Design & Fabrication Services

Combining engineering expertise with an understanding of fiberglass applications, Fibergrate provides turnkey design and fabrication of fiberglass structures, including platforms, catwalks, stairways, railings and equipment support structures.



#### Worldwide Sales & Distribution Network

Whether a customer requires a platform in a mine in South Africa to grating on an oil rig in the North Sea, or walkways in a Wisconsin cheese plant to railings at a water treatment facility in Brazil; Fibergrate has sales and service locations throughout the world to meet the needs and exceed the expectations of any customer.

Fibergrate Composite Structures Inc. believes the information contained here to be true and accurate. Fibergrate makes no warranty, expressed or implied, based on this literature and assumes no responsibility for the consequential or incidental damages in the use of these products and systems described, including any warranty of merchantability or fitness. Information contained here can be for evaluation only. The marks and trade names appearing herein, whether registered or unregistered, are the property of Fibergrate Composite Structures Inc.







©Fibergrate Inc. 2022 Part No. 883301-Metric.PDF-01/22 Printed in the USA